Rajiv Gandhi University of Health Sciences



UNDERGRADUATE LOGBOOK
DEPARTMENT OF GENERAL SURGERY

### Purpose of this logbook

The logbook is a verified record of the progression of the learner documenting the acquisition of the requisite knowledge, skills, attitude, and/or competencies. It is a record of the academic/co-curricular activities of the designated student, who would be responsible for maintaining his/her logbook.

Entries in the logbook will reflect the activities undertaken in the department and has to be scrutinized by the head of the concerned department.

The logbook is a record of various activities by the student like:

- ✓ overall participation & performance
- ✓ attendance
- ✓ participation in sessions
- ✓ record of completion of pre-determined activities
- ✓ acquisition of selected competencies

The logbook is the record of work done by the candidate in the department and shall be verified by the college before submitting the application of the students for the university examination.

The purposes of this logbook are:

- a. To orient the students to holistic patient management by completing the case record, observing and recording procedures and discussing patient treatment in the therapeutics section.
- b. To facilitate the student's learning process, document the learning process and assist instudent assessment
- c. To keep a record of the student's progress in development of the desired skills and attitudes
- d. To ensure that the time spent in the department is well utilized
- e. To form a basis for continual assessment of the student

This log book is a documentation of cases seen, clerked and witnessed by you during your posting in General Surgery. It is also a record of various seminars, case-based learning, simulation exercises and other academic activities that the learner has been a part of during course. Though efforts are made to cover as much as possible, in no way should this be considered the syllabus.

Please carry this book whenever you attend the non-lecture academic activities of the department and get it duly signed by the concerned staff at the end of the academic activity. We expect discipline, honesty, sincerity and punctuality.

The responsibility of completing the logbook and getting it verified/assessed by the faculty lies with the student. The logbook must be carried by the student as per the given instructions.

## **General Instructions**

- 1. It is expected that the students will adhere to the highest ethical standards and professionalism.
- 2. Shall maintain punctuality in respect to arrival and completion of the assigned work
- 3. Maintain a cordial relationship with peers, unit staff and hospital staff
- 4. Not indulge in any act which would bring disrepute to the institution.
- 5. You should wear a clean apron and follow the dress regulations as laid down by the college and maintain proper hygiene with wearing respective identification badge while in college and hospital.
- 6. You should carry the following with you for the clinics
  - a. Clinical text book
  - b. Stethoscope
  - c. Clinical kit for examination
- 7. Respect the patient as an individual and recognize that he/she also has rights.
- 8. Cases that are discussed only have to be documented and not the dummy cases.
- 9. Loss of this logbook at any time may affect the formative assessment results and impair the student appearing in the summative assessment.
- 10. Student is solely responsible for maintaining the book and the records. If the student loses the logbook, he/she would be withheld from appearing for the University examination unless suitable backup proof is provided.

## Student details

Name of the student	
Roll No	
University Registration Number	
Batch	
Contact No	
E mail Id	
Guardian/Parent Name Contact Number	
Faculty Mentor	
Name Department	

# LOGBOOK CERTIFICATE

I his is t	o certny that the	e candidate Mi	r/IVIS	••••••	••••••	••••••	•••••	,
Reg No.		.,	admitted	in	the	year		in
	College Hospital	l, has satisfac	torily complet	ed / ha	s not con	mpleted a	ll requirem	ents
mention	ed in this logbo	ok for MBBS	course in the s	ubject (	General S	Surgery di	iring the pe	riod
from	to							
She / He	is / is not eligib	le to appear fo	or the Universi	ty exam	ination a	s on the d	ate given be	low.
						Sign	ature of Fac	culty
						Name :	and Designa	ation
Counter	rsigned by Head	of the Departi	ment					
Date								

# INDEX

	Topic	Page No.
1.	Attendance extract	
2.	Overall Assessment	>
3.	Clinical posting 1	
4.	Clinical posting 2	
5.	Clinical posting 3	
6.	Clinical posting 4	
7.	Check lists for skills assessments	
8.	AETCOM modules	
9.	Integrated sessions	
10.	Small group learning sessions	
11.	Self- Directed Learning sessions	
12.	Seminars presented	
13.	Research projects/publications	
14.	Co - Curricular Activities	
	(Quiz, Poster, Debate, Essay, Skits)	
15.	CME/ Conference / Workshop	
16.	Awards / recognition	

# ATTENDANCE EXTRACT

# Theory classes

Professional Year	Number attended	Number conducted	Percentage of Attendance	Signature of HOD
Second				
Professional				
Third professional-				
part I				
Third Professional				
Part II				

# **Small Group sessions**

Professional Year	Number attended	Number conducted	Percentage of Attendance	Signature of HOD
Third professional- part I				
Third Professional Part II				

## Bedside clinics:

D. C. 1	TT 1.	NT 1	N7 1	D (	G: .	G:
Professional	Unit		Number	Percentage	Signature	Signature
Year	From	attended	conducted		of Unit	of HOD
	(date) To			Attendance	Head	
	(date)					
	(uaic)					
Second						
Professional						
Posting 1						
Third						
Professional						
Part I						
Posting 2						
Third						
Professional						
Part II						
Posting 3						
Posting 4						

Note:

Every candidate should have attendance not less than 75% of the total classes conducted in theory which includes didactic lectures and self-directed learning and not less than 80% of the total classes conducted in practical which includes small group teaching, tutorials, integrated learning and practical sessions in each calendar year calculated from the date of commencement of the term to the last working day in each of the subjects prescribed to be eligible to appear for the university examination.

	Posting 1	Posting 2	Posting 3	Posting 4
Attendance	/5	/5	/5	/5
Discipline	/5	/5	/5	/5
Middle of posting assessment	/5	/10	/20	/30
End of posting assessment	/5	/15	/20	/30
Student doctor method of learning	/5	/10	/10	
Total (/200)	/ 25	/45	/60	/70
Remarks if any				

Overall assessment of the student

# Total marks obtained on a total of 200 is ---- A student will be permitted to appear for final university exams only if he/she obtains more than 100 marks in the assessments. Final remarks if any -

Posting 1

Duration 4 weeks

Date of posting From

To


Unit:

Commented [SN1]: 2nd MMBS 3rd Term

# Sessions and activities planned in posting -1

Commented [SN2]: Add Surgery topics as appropriate

1.	History taking overview
2.	General physical examination overview
3.	History taking in CVS
4.	Vital signs
5.	JVP
6.	CVS examination (palpation, auscultation)
7.	CNS history taking and CNS examination
8.	Higher mental function and speech, Cranial
	nerves, Motor system, Sensory system,
	Cerebellum, spine and blood vessels
9.	Examination of the abdomen
10.	Balanced diet- counseling
11.	Nutritional status assessment and obesity
12.	Introduction to RS – history & exam
13.	Learner doctor method



Posting 1


One patient will be allotted to the student at the beginning of the posting. The patient is assessed at admission and followed up. The student will interact with the patient and the treating team to make daily notes of the following aspects of patient's progress in hospital.

History taking, physical examination, assessment of change in clinical status, communication and patient education.

A brief summary is to be written at the end of the patient's stay in hospital.




Learner doctor method



So what ?	
What next?	
Signature of faculty:  List of clinical cases presented/attended in posting 1.	Date :
Diagnosis	<u>System</u>

4	
5	
6	
7	
8	
9	$X \smile$
10	



		<u>Bedsid</u>		<u>in Surgery Fo</u>	r MBBS-	<u>PHASE 3</u>		
S no.	Compe tency No.	Competency addressed	Date comple ted Dd/m m/yyyy	Attempt at activity*	Ratin g**	Deci sion of facu lty**	Initial of faculty and date	Feedback Received Initial of learner
1	SU22.2	Demonstrate and document the correct clinical examination of thyroid swellings and discuss the differential diagnosis and their management						
2	SU25.5	Demonstrate the correct technique to palpate the breast for breast lump on a patient				X		>
3	SU27.8	Demonstrate the correct examination of the lymphatic system						
4	SU21.2	Demonstrate and document the correct clinical examination of swelling in the submandibular region and discuss the differential diagnosis and management						

<sup>\*</sup>First or Only (F) Repeat (R) Remedial (Re)
\*\*Below(B) expectations Meets(M) expectations Exceeds (E)expectations
\*\*\* Completed (C) Repeat (R) Remedial (Re)

# TUTORIALS in Surgery for MBBS Professional -III PART 1

SL No.	Comp etenc y No.	Competency addressed	Date comple ted Dd/m m/yyyy	Atte mpt at activi ty*	Rating**	Dec isio n of facu lty*	Initial of faculty and date	Feedback Received Initial of learner
1	SU21. 2	Operative Procedure Superficial Parotidectomy						
2	SU22. 4	Specimen : Thyroid						
3	SU22. 4	Operative Procedure :Thyroidectomy						
4	SU14. 3	Instruments: Suture Materials And Needles						
5	SU14. 3	INSTRUMENTS: General Surgical Instruments						
6	SU12. 3	Operative Procedure : Feeding Jejunostomy						
7	SU26. 2	Chest X-Ray						

8	SU14. 3	Instruments: Drains			
9	SU20. 2	Operative Procedure : Modified Radical Neck Dissection			
1	SU26. 4	Operative Procedure : Intercostal Drainage			
SEM	INARS				,
1	SU14. 3	Surgical Wound Closure and Anastomosis(Sutures, Knots And Needles)			
1	SU19. 2	Cleft Lip and Palate			
1	SU22. 4	Thyroid Cancer			
1	SU22. 6	Hyperparathyroidism			

1	SU26. 1	Congenital Heart Diseases			




Learner doctor method.


## Posting 2

One patient will be allotted to the student at the beginning of the posting. The patient is assessed at admission and followed up. The student will interact with the patient and the treating team to make daily notes of the following aspects of patient's progress in hospital.

History taking, physical examination, assessment of change in clinical status, communication and patient education, choice of investigations, basic procedures and, continuity of care.

A brief summary is to be written at the end of the patient's stay in hospital.





So what ?		
What next		
Signature	of the faculty: Date:	
List of clin	nical cases presented /attended in posting 2.	
	Diagnosis	System
1		
2		

4	
5	
6	
7	
8	
9	
10	

Posting 3

Duration 8 weeks

Date of posting From

To

Unit:

Commented [SN3]: 3rd MBBS Part 2

# Bedside Clinics in General Surgery for MBBS Third Professional year - Part 2

Bedside Clinics in Surgery For MBBS-PHASE 3 PART 1

S no.	Compete ncy No.	Competency addressed	Date comple ted Dd/m m/yyyy	At te m pt at ac tiv ity	Rat ing **	Decis ion of facult y***	Initial of faculty and date	Feedbac k Receive d Initial of learner
Abdomen	SU28.9	Demonstrate the correct technique to examine the patient with disorders of stomach						
Abdomen	SU28.1 8	Describe and demonstrate clinical examination of abdomen. Order relevant investigations. Describe and discuss approproiate treatment plan						
Thyroid	SU22.3	Demonstrate and document the correct clinical examination of thyroid swellings and discus the differential diagnosis and their management						
Vascular diseases	SU27.2	Demonstrate the correct examination of the vascular system and enumerate and describethe investigation of vascular disease						

Penis, Testis and scrotum	SU30.5	Describe the applied anatomy, clinical features, investigation s and principles of management of			
Breast	SU25.5 SU25.4	Hydrocele  Demonstrat e the correct technique to palpate the breast for breast swelling in a mannequin or equivalent Counsel the patient and obtain informed consent for treatment of malignant conditions of the breast			
Abdomen	SU28.2	Demonstrate the correct technique to examine the patient with hernia and identify different types of hernias			

<sup>\*</sup>First or Only (F) Repeat (R) Remedial (Re)
\*\*Below(B) expectations Meets(M) expectations Exceeds (E)expectations
\*\*\* Completed (C) Repeat (R) Remedial (Re)

# Clinical postings (8+4\*WEEKS)

OPD	Observe and record new and follow upcases in OPD(3hrs)
Post Admission day ward rounds	Follow up of assigned cases(1hr), Bedside clinics SGD,DOAP(1hr), SDL,Discussion and closure (1hr)
ОТ	Observe OT procedures and document inthe logbook with Discussion(3hrs)
Ward	Follow up of assigned cases(1hr), Bedside clinics (SGD, DOAP(1hr), SDL, Discussion and closure (1hr)
Ward	Follow up of assigned cases(1hr), Bedside clinics (SGD, DOAP(1hr), SDL, Discussion and closure (1hr)
Ward	Follow up of assigned cases(1hr), Bedside clinics SGD, DOAP(1hr), SDL, Discussion and closure (1hr)

# **TUTORIALS (60 HRS)**

SL NO.	COMPET ENCY NO.	TOPIC	Date of activity	Faculty feedback	Signature of Faculty
1	SU 25.1	Specimen: Carcinoma Breast			
2	SU 25.3	Operative procedure: Modified Radical Mastectomy			
3	SU 25.3	X-Ray: Mammogram			
4	SU 28.15	Specimen: Appendix			
5	SU 28.15	Operative procedure: Appendectomy			
6	SU 28.15	X-Ray: Erect Abdomen			
7		Instruments: Retractors			
8		Instruments: Dissecting instruments			
9	SU 30.6	Specimen: Testicular tumor			
10	SU 30.6	Operative procedure: Orchidectomy			
11	SU 28.10	Specimen: Hydatid cyst			>
12	SU 28.12	Specimen: Gall stones			
13	SU 29.5	Specimen: Urinary calculi			
14	SU 29.5	X-Ray: KUB			
15	SU 28.13	Specimen: Carcinoma colon			
16	SU 28.13	Operative procedure: Hemi colectomy			
17	SU 28.13	X-Ray: Intestinal obstruction			
18	SU 28.17	Specimen: Carcinoma Rectum			
19	SU 28.17	Operative procedure: APR			
20	SU 28.8	Specimen: Carcinoma Stomach			
21	SU 28.8	Operative procedure: Billroth 2			
22	SU 28.8	X-Ray: Hollow viscus perforation			
23	SU 28.8	Instruments: intestinal clamps			
24	SU 28.8	Specimen: Trichobezoar			
25	SU 28.8	Operative procedure: Gastrostomy			
26	SU 29.4	Specimen: Hydronephrosis			
27	SU 29.9	Operative procedure: TURP			
28	SU 29.4	X-Ray: IVP			
29	SU 29.6	Specimen: RCC			
30	SU 30.5	Operative procedure: Jaboulay's procedure			

# **SEMINAR (40 Hours)**

SL NO.	COMPET ENCY NO.	TOPIC	Date of activity	Faculty feedback	Signatur e of Faculty
1	SU30.6	TESTICULAR TUMORS			
2	SU30.1	CARCINOMA PENIS			
3	SU29.9	BENIGN PROSTATIC HYPERTROPHY			
4	SU29.9	CARCINOMA PROSTATE			
5	SU29.6	RENAL TUMORS			
6	SU28.17	ANO RECTAL DISEASES			
7	SU28.15	APPENDICITIS			
8	SU28.12	BILIARY DISORDERS			
9	SU28.8	PEPTIC ULCER DISEASE			
10	SU28.8	CARCINOMA STOMACH			
11	SU28.2	INGUINAL HERNIA			
12	SU25.3	CARCINOMA BREAST			
13	SU25.2	BENIGN BREAST DISEASE			
14	SU24.1	PANCREATITIS			
15	SU13.2	ORGAN TRANSPLANTATION			
16	SU29.8	CARCINOMA BLADDER			
17	SU29.5	UROLITHIASIS			
18	SU28.10	HEPATOCELULAR CARCINOMA			
19	SU27.1/27 .2	OCCLUSIVE ARTERIAL DISEASE			
20	SU27.3	VARICOSE VIENS			
21	SU28.8	CARCINOMA STOMACH			
22	SU28.2	INGUINAL HERNIA			
23	SU25.3	CARCINOMA BREAST			
24	SU25.2	BENIGN BREAST DISEASE			
25	SU24.1	PANCREATITIS			
26	SU13.2	ORGAN TRANSPLANTATION			
27	SU29.8	CARCINOMA BLADDER			
28	SU29.5	UROLITHIASIS			
29	SU28.10	HEPATOCELULAR CARCINOMA			

15.	SU28.8	CARCINOMA STOMACH		
16.	SU28.2	INGUINAL HERNIA		
17.	SU25.3	CARCINOMA BREAST		
18.	SU25.2	BENIGN BREAST DISEASE		
19.	SU24.1	PANCREATITIS		
20.	SU13.2	ORGAN		
		TRANSPLANTATION		
21.	SU29.8	CARCINOMA BLADDER		
22.	SU29.5	UROLITHIASIS	_	
23.	SU28.10	HEPATOCELULAR		
		CARCINOMA		
24.	SU27.1/27	OCCLUSIVE ARTERIAL		
	.2	DISEASE		
25.	SU27.3	VARICOSE VIENS		

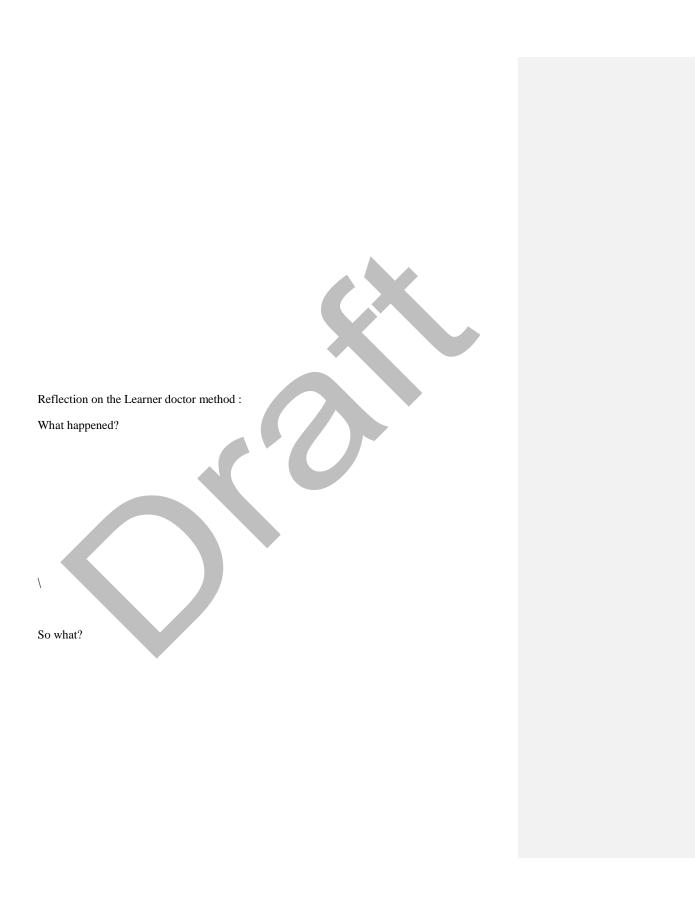
## Learner doctor method

Posting 3: One patient will be allotted to the student at the beginning of the posting. The patient is assessed at admission and followed up. The student will interact with the patient and the treating team to make daily notes of the following aspects of patient's progress in hospital.

History taking, physical examination, assessment of change in clinical status, communication, patient education, choice of investigations, basic procedures, continuity of care, decision making, management and outcomes.

A brief summary is to be written at the end of the patient's stay in hospital.





What next?

Signature of the faculty:

Date:

List of clinical cases presented or case discussions participated in posting 3.

	<u>Diagnosis</u>	System
1		
2		
3		
4		
5		
6		
7		
8		
9		
10		
11		
12		
13		

14	
15	
16	
17	
18	
19	
20	

Posting 4		
<b>Duration 4 weeks</b>		
Date of posting	From	
	To	

Unit:	

## List of clinical cases presented or case discussions participated in posting 4.

	Diagnosis	System
1		
2		
3		

4		
5		
6		
7		
8		
9		
10		
	1 MODULES	
Module nu Name of the Department	umber: he activity: nt of Internal Medicine	Date:
Compete		
The stude	ent should be able to :	

Reflection Feedback Signature of the student:  Assessment: Signature of the faculty  AFTCOM MODULES Module number: Name of the activity: Department of Internal Medicine  Competencies The student should be able to :		
Assessment:  Signature of the student:  Signature of the faculty  AETCOM MODULES  Module number: Name of the activity: Department of Internal Medicine  Competencies		
Assessment:  Signature of the student:  Signature of the faculty  AETCOM MODULES  Module number: Name of the activity: Department of Internal Medicine  Competencies	Reflection	
Assessment: Signature of the faculty  AETCOM MODULES  Module number: Date: Name of the activity: Department of Internal Medicine  Competencies	Feedback	
AETCOM MODULES Module number: Name of the activity: Department of Internal Medicine  Competencies	Signature of the student:	
Module number:  Name of the activity: Department of Internal Medicine  Competencies	Assessment:	Signature of the faculty
	Module number: Name of the activity:	Date:
The student should be able to :		
	The student should be able to:	

Reflection	
Feedback	
Signature of the student:	
Assessment:	Signature of the faculty
AETCOM MODULES  Module number:  Name of the activity:  Department of Internal Medicine	Date:
Competencies	
The student should be able to :	

Reflection	
Feedback	
Signature of the student:	
Assessment:	Signature of the faculty

## **Integrated sessions**

	Date of session	Topics covered	Competency numbers addressed	Departments involved in the conduct of the session	Signature of the student	Signature of the faculty	
1							
2							

3			
4			
4			
5			
6			

Small group discussions Phase 3, part 1

	Topic	Type of SGD	Date	Observed/Presented	Faculty Sign

		<b>\</b>

Small group discussions Phase 3, part 2

Topic	Type of SGD	Date	Observed/Presented	Faculty Sign

		<b>\</b>	

## **Self-directed learning sessions:**

Sl. No.	Date	Topic	Competency number	Signature of the Faculty
11				
12				

13					
14					
15					
16					
17					
18					
19					
20					
	Seminars presented – phase 3 part 1				
	Name of the	topic		Date	Signature of the faculty

Name of the topic	Date	Signature of the
		faculty

1		
2		
3		
4		
5		

Seminars presented Phase 3 part 2

1		
2		
3		
4		
5		

Research projects and publications

	Name of the topic	Date	Signature of the faculty
1			
2			
3			
4			
5			

 $\underline{Co\ curricular\ activities\ -(quiz,\ poster,\ debates,\ essays,\ skit)}$ 

	Name of the topic	Date	Signature of the faculty
1			
2			
3			
4			
5			
6			
7			
8			
9			
10			

Participation in CME, conference, and workshops.

	Name of the topic	Date	Signature of the faculty
1			
2			
3			
4			
5			
6			
7			
8			
9			
10			

## **Awards and recognition**

	Name of the topic	Date	Signature of the faculty
1			
2			
3			
4			
5			

